1st June to 10th June 2020



10 Days | 10 Workshops



Global Online Visual Thinking Bootcamp

AN ONLINE GLOBAL VISUAL THINKING BOOTCAMP



10 Workshops 10 Days 10 Global Speakers



Zoom (Recordings Will available)



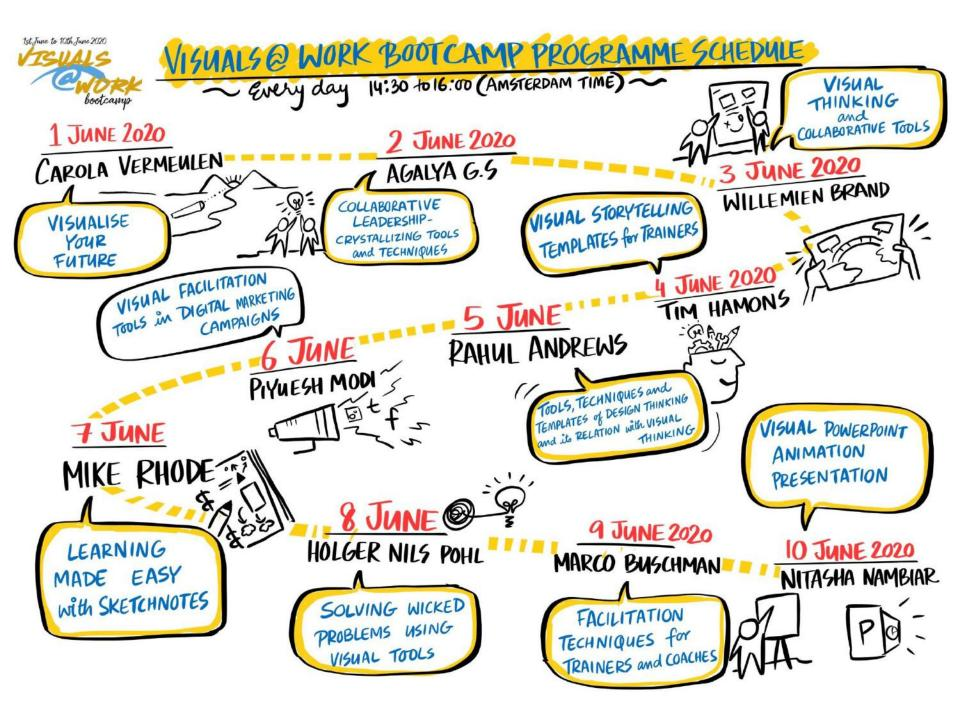
June, 1st - June 10th 14:30 to 16:00 Amsterdam time each day

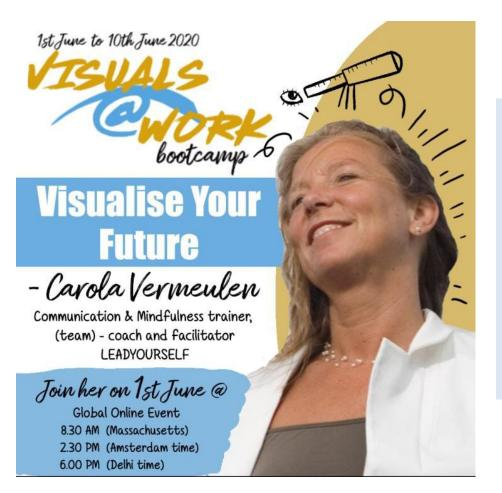
13 EUROS FOR ALL 10 WORKSHOPS

REGISTRATION LINK

https://curiouspiyuesh.com/visuals-at-work/








Living a fulfilled life means you need to be clear on what that means to you. What do you want your future to look like? And once that it clear how do you stay on track moving towards it with all the daily demands.


You will get Clarity on your future, goals and how to keep inspiring yourself to move forward.



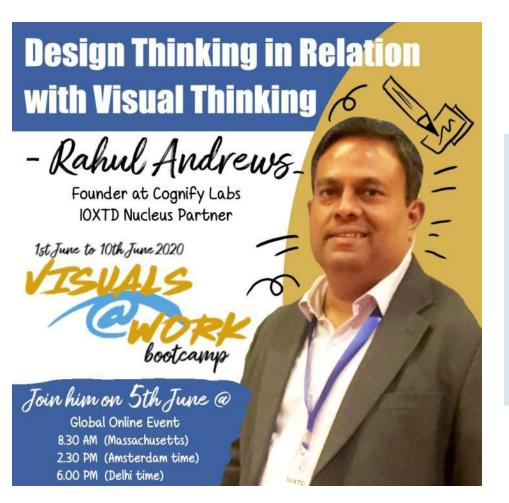
Leadership is all about integrating judgement, intuition, sense and thought process in facing challenges and making decisions. We will be working on some tools (both visuals & expressions) as part of the activity. You will learn Mapping Context, Setting expectation, Layering the problems, Focusing pain points to come to solution, Sticking to values and intentions.



This workshop will be dealing with basics of visual thinking, hands-on business drawings and online collaborative tools that can be used with your teams. We will have some fantastic activity around Google Jam boards and Miro platforms.



In this workshop you will learn various storytelling templates which you can hand draw on flipchart sheets and use it in different phase of your training: Introduction, Scoping, Delivery and Debriefing.



The influence of visual thinking and its alignment across the phases of design thinking

Tools and frameworks to empower your design thinking sessions

Case studies on how visual thinking has been used by Rahul's team for design thinking projects in organisations.




You will learn important facilitation methods which will help you design your digital marketing campaigns better and when you collaborate and present then in a visual storytelling, the impact and collaboration energy increases.



Develops your visual thinking skills so you can share sketchnoting with students. Complete beginner? No problem. Mike's approach walks you through the basics of drawing, and includes practical exercises. Build your sketchnoting skills and learn ways to apply sketchnotes in your teaching in this session. You will learn

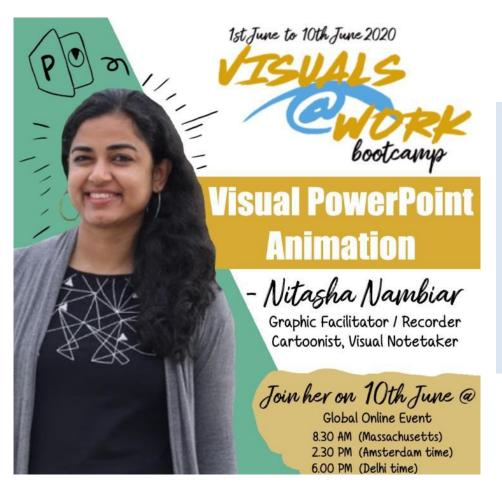
- * How to draw anything with the 5 basic elements: square, circle, triangle, line, and dot
- * How to create fast, bold lettering * How to draw people
- * How to draw faces
- * Practical exercises you can use with your students



Learn how visual methods can help you with problem solving at your work specially those which require collaboration and brainstorming in a team. You will see examples from brainstorming, decision making, information sharing and more.



Learn some of the most effective and popular techniques and methods of facilitation when you are giving a training and facilitating a team.



Learn how to bring your visuals or sketchnotes inside PowerPoint and add interactive animations. You will learn Techniques of working with animations in PowerPoint, Pipeline for planning and preparing visuals for animations, Understanding animation panels of PowerPoint.

ORGANISERS











Piyuesh Modi

Agalya G S

Nitasha Nambiar





13 EUROS FOR ALL 10 WORKSHOPS

REGISTRATION LINK

https://curiouspiyuesh.com/visuals-at-work/

Find us on



VisualsAtWorkBootcamp